
SAMSUNG TECHWIN

Megapixel Camera Lens

User Manual

して





SLA-M2890PN


SAMSUNG AUTO IRIS LENS FOR Megapixel CAMERA OPERATING INSTRUCTIONS

The auto-iris lens for the megapixel cameras is equipped with an automatic iris controlled by a built-in stepping motor. It provides a uniform depth of field, enabling an optimum image even in circumstances where the light levels of a subject vary considerably.

To receive the best possible results, read the instruction manual carefully before using

Samsung Techwin cares for the environment at all product manufacturing stages to preserve the environment, and is taking a number of steps to provide customers with more environment-friendly products. The Eco mark represents Samsung Techwin's will to create environment-friendly eco products, and indicates that the product satisfies the EU RoHS Directive. RoHS compliant

CONTENTS



LENS

This lens has an auto iris function driven by a stepping motor. It has an auto focus adjustment and an auto zoom adjustment function. P-IRIS function is implemented by the cable attached to the lens.

PART NAMES AND FUNCTION





IRIS

The iris of this device is driven by a stepping motor. The operation of the iris is controlled by an internal circuit in the camera.

This lens cannot be used with a camera designed for DC Iris.

HOW TO ASSEMBLE LENS AND CS MOUNT CAMERA

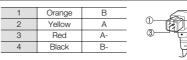
- 1) Turn the lens clockwise to lock onto camera part mount screw. (When the lens locks successfully, it can turn around SLIP state)
- 2) Turn clockwise until stop by stopper even if it almost SLIP state.
- 3) From that point, turn the lens counter clockwise to rotate it in the SLIP state by up to. In such a way, you can adjust the lens to a desired position.
- 4) Connect the lens cable to the appropriate camera connector.
- 5) Finally, use the focus lever and zoom lever to fit the zoom factor and focus. Then, fix the lens with the camera.





This lens takes CS mount type so should be used 12.5mm FLANGE-BACK setting camera.

WIRING

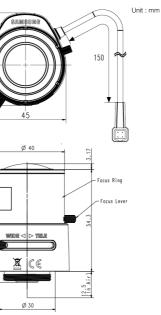


DIMENSION



- 4 -

SPECIFICATION



Model		SLA-M2890PN
Imager Size		1/2.8"
Focal Length		2.8~9.0mm
Max. Aperture Ratio		1:1.2
Max. Image Format		5.12mm x 3.84mm (Max ø6.7)
Operation	Iris	P-Iris (F1.2 ~ F360C)
	Focus	Manual (0.3m ~ Inf.)
	Zoom	Manual (2.8~9.0mm)
Angle of View	Diagonal	134.2° ~ 42.7°
	Horizontal	104.2° ~ 33.7°
	Vertical	77.2° ~ 25.3°
Back Focal Length		7.52mm(0.30'') (In Air)
Flange Back Length		12.5mm (0.49")
Mount		CS-mount
Dimension (W x H x D)		40 x 51.5 x 63mm(1.57" x 2.03" x 2.48")
Operating Temperature		-10°C ~ +50°C (+14°F ~ +122°F)
Weight		82.1g(0.18lb)

※ Refer to our website for the camera models compatible with this product.

SALES NETWORK

SAMSLING TECHWIN CO., I TD.

6, Pangyo-ro 319beon-gil, Bundang-gu, Seongnam-si, Gyeonggi-do, SEOUL 463-400 Rep. of KOREA Tel: +82-70-7147-8753, 8764 Fax: +82-31-8018-3740 www.samsunosecurity.com

SAMSLING TECHWIN AMERICA Inc.

www.samsungtechwin.com www.samsungsecurity.com

100 Challenger Rd. Suite 700 Ridgefield Park, NJ 07660 Toll Free : +1-877-213-1222 Direct : +1-201-325-6920 Fax:+1-201-373-0124 www.samsung-security.com

SAMSLING TECHWIN FUROPE I TD.

2nd Floor, No. 5 The Heights, Brooklands, Weybridge, Surrey, KT13 ONY, UK Tel : +44-1932-82-6700 Fax : +44-1932-82-6701 www.samsungsecurity.co.uk

- 5 -

MEMO